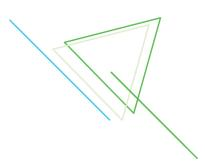
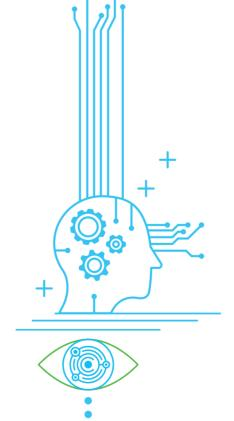
TECHNOPARK ANNUAL REPORT 2017-18








Technopark Annual Report 2017-18








CONTENTS

About Technopark0!	5
Governing Body of Technopark00	6
Executive Council of Technopark0	7
CEO's Report08	8
General Information10	0
Major Highlights2	3
Golden Leaf Award 20172	5
Project updates20	6
Administration updates29	9
Marketing updates3	1
Auditors & Bankers3!	5
Finance Updates30	6
Major Focus 2018-1950	6
Technocity launch / First IT Building stone laying Foundation Ceremony58	8



About Technopark

In July 1990, the Government of Kerala conceptualized Technopark as a facility to foster the development of high-technology industries in the state. Electronics Technology Parks – Kerala, popularly known as Technopark, was set up under the auspices of the Government of Kerala, as an autonomous body under the Travancore-Cochin Literary, Scientific & Charitable Societies Registration XII Act 1955. The Park is now home to nearly 400 Companies, employing more than 56,000 IT/ITeS Professionals.

The foundation stone for the Park was laid on March 31, 1991 by the then Kerala Chief Minister, E.K. Nayanar. Noted technocrat, Shri K.P.P. Nambiar was Technopark's first Chairman and Shri G Vijaya Raghavan, the founder CEO. Technopark was formally dedicated to the nation by the then Prime Minister, P.V. Narasimha Rao on 18th November 1995. Technopark was set-up to create global standard infrastructure and to provide total support required for the development of high-technology industry.


Technopark has been growing steadily both in size and employee strength. Park Centre, Pamba and Periyar were the only buildings in the beginning. Technopark has periodically added new buildings such as Nila, Chandragiri, Gayathri, Bhavani and Thejaswini. With the commissioning of Technopark Phase III, added another 92 acres of land parcel where its first IT building

of 10 lakh sq.ft Ganga-Yamuna twin tower has become operational. Technopark has become the single largest source of employment in Kerala, with about 56,000 people working directly in the facility itself and 1,50,000 indirectly. Thus, Technopark's impact on the city of Thiruvananthapuram has been very significant. With the launch of Technocity in Pallippuram, the largest integrated IT Township conceived in 424 acres of land is the Phase IV and Technopark has its spoke location at Kundra, Kollam which is Phase V. Spread across in all 5 phases, Technopark is one among the largest IT Parks in acreage i.e, 760 acres with 9.7 million sq.ft of IT built up space.

Moving in a growth trajectory, Technopark has charted out an ambitious target of creating 50,000 new jobs by 2021 as part of its efforts to emerge as India's IT powerhouse, with the completion of ongoing projects of Nissan Digital Hub, Tata Consultancy Services, Carnival Infopark, Taurus Investments Holdings 'Down Town project', Suntec Business Solutions, Technopark owned IT building at Technocity & at Technopark Phase 3, IIITMK campus..., etc. Technopark will be able to provide a total of 1,25,000 direct jobs and of 4,00,000 indirect jobs by 2021. # Future, Kerala's first Global Digital expo was conducted on 22nd & 23rd March 2018 which could attract more investors in IT space to Kerala.



GOVERNING BODY OF **TECHNOPARK**



IT sector in the state is back in a growth phase now. Technopark has been in high gear and has laid the foundation of a slew of new developments. Though the unprecedented flood this year put a damper on things and is testing the state in various ways, I am happy to note that the Kerala IT fraternity including Technopark has not allowed the adverse impact of the flood to slow it down.


The overall development is also perfectly in sync with developing Trivandrum, Kochi and Kozhikode as the three main IT hubs of Kerala, where technological advancement will constantly happen. Across the 3 IT parks, a lakh of direct jobs has been created; and I am happy to note that Technopark played a key role in that. This will also have far reach impact on the economy as well. Our highly literate population is Kerala's foremost strength. Our qualified and skilled human resources are at par with the best the world over and we have been working tirelessly and unceasingly to create productive opportunities for them. We are promoting startups like never before with infrastructure, technical and financial support. We are also investing in skill development platforms, for ensuring the required talent pool for the ever dynamic IT industry.

I am also extremely happy to note that the 400 acre Technocity campus is gaining momentum and various companies have started to build their own campus. Aimed at creating a Digital infrastructure to fortify the stature of Kerala as a 100% digital state, Knowledge city envisions a digital transformation in 3 spheres, namely digital citizenship, Digital lifestyle and Digital commerce.

I wish Technopark all the success for the future.

Pinarayi Vijayan

Chief Minister of Kerala (IT Minister) Chairman, Governing Body



Shri. Pinarayi Vijayan Hon'ble Chief Minister

Chairman

Shri. M. Sivasankar IAS Vice Chairman Secretary (Electronics & IT)

Dr. M. Beena IAS Managing Director, KSIDC Member

Member

Shri. Manoj Joshi IAS Member Principal Secretary (Finance)

Smt. B. Ramani Executive Director, C-DAC

Dr. M. Shanmugha Sundaram IAS Development Commissioner Member CSEZ

Prof. V. Ramakrishnan Director, IISER

Member

Dr. V. K. Ramachandran Vice Chairman, State Planning Board

Member


Shri. Purushothaman K Sr. Director, NASSCOM

Member

Shri. Hrishikesh R. Nair Chief Executive Officer, Technopark

Member

EXECUTIVE COUNCIL OF **TECHNOPARK**



Technopark is playing a key role towards a change in IT paradigm from being a physical infrastructure provider to a digital infrastructure provider, thus by executing the idea of setting up 'Centre of Excellence' (CoEs) in emerging technologies and also by acting as a support centre in rolling out Governments initiative in getting the young people trained in these emerging technologies.

Aligned with Kerala IT Policy 2017, IT parks are poised to create one crore sq ft of IT space to provide over a lac of employment directly or indirectly to 3 lakh people, and devise schemes to attract the global IT players to the state of the art IT Parks of Kerala. The Technocity will in addition to providing basic IT infrastructure will also act as a Centre of Excellence for frontier technologies that will encourage R&D in upcoming technologies. Technocity project will have one portion dedicated to a knowledge city envisaged as a 'centre of excellence' for future technologies like cognitive analytics, cyber security, block chain, e-mobility and space science. Technocity & Knowledge City is expected to change the face of Kerala and transform it into the next destination for frontier Technologies. Nissan setting up a unit in Technopark will be a major fillip to the Kerala IT Sector and will help in attracting more global players to the state.

The revised IT policy and a focused activity towards development of Information Technology through a expert committee via industry participation will play a strategic role in attracting new multinational companies to the state and creating an IT ecosystem.In March 2018, we have successfully conducted #FUTURE, the state's first of its kind high-profile event that brought together top business leaders and influencers across the world to share their ideas, experiences and expertise for enabling a digital lifestyle for all in the state. The Summit gave birth to Digital Achievers Network (DAN), a global platform which largely focussed towards connecting the wider NRKs, NRIs and Global diaspora for leveraging IT in Kerala.

Shri. M. Sivasankar IAS Chairman Secretary (Electronics & IT)

Shri. K.V Rajamanickam IAS Member MD, KSITIL

Shri. K. Madhavan Pillai

Retd. Chief Engineer, PWD Prof. Saji Gopinath Member

CEO, KSUM

Shri. Seeram Sambasiva Rao IAS Director, KSITM Member

Dr. M. Beena IAS Member Managing Director, KSIDC

Dr. Shanmugha Sundaram IAS Member Development Commissioner CSEZ

Smt. S. V Kala Member Additional Secretary (Finance)

Shri. K. Nandakumar President, GTech

Member

Shri. Hrishikesh R. Nair Chief Executive Officer Technopark

Member

Member

The next few years are going to be very critical for Kerala IT. The state would probably become one of the top digital hubs providing world class digital solutions and Technopark will also play a key role in facilitating this. My best wishes to Technopark team in keeping up with the pace of IT. Let us be the fuel and accelerate this growth.

M. Sivasankar IAS Secretary (Electronics & IT) Chairman, Executive Council

HERALDING THE NEW WAVE OF THE DIGITAL ERA



CEO'S REPORT

Technopark is committed to generate direct & indirect employment opportunities to establish Kerala as a leading IT destination. It gives me immense happiness to share with you that during FY2017-18, the number of IT/ITeS companies in Technopark campus touched 400, with direct employment of 56,000. The IT built up space has come to 97 lakhs sq.ft and the software exports showed a growth over the last year and recorded 6450 crores.

The launch of Technocity along with the foundation stone for first Govt IT building was laid by Hon'ble President of India on 27th October 2017. The construction of the first IT building of 2 lakh sqft in Technocity campus has started. Suntec Business Solutions has started their first IT building of 3.41 lakhs sq.ft on 1st September 2017 at Technocity. IIITMK campus is expected to go live at Technocity in 2018. A 110kV Air Insulated Digital Substation has been rolled out and it will be the first of its kind in India which aims at catering the entire power demand of Technocity campus.

A major FDI investment of 2000 Crores was signed by Technopark with Taurus Investments Holdings for Phase 3 for the construction of a walk to work DownTown Trivandrum project.

The Down Town project with its IT & non IT built

up space will tantamount to 57 lakh sq.ft, which is going to be the largest single investment in IT space in Kerala untill now. Another major achievement was the incorporation of US based MNC H&R Block which is world's, leading taxation company, in Technopark for a built-up space of over 300 employees.

At Phase 4, an area of 100 acres is ear marked as Knowledge City for setting up 'Centre of Excellence' (CoE) in emerging technologies. 'CoE's would be focussing on emerging technologies like Cognitive analytics, Cybersecurity, Block Chain, e-Mobility, Fintech, Artificial Intelligence, Virtual/Augmented Reality, Machine Learning and Space Science. The Knowledge City will have an academic partner as well to promote new technologies and will offer space for SMEs /startup ecosystem to facilitate business collaboration. The initial discussion with Nissan for setting up their Nissan Digital Hub at Knowledge City started in January 2018 and shaped into reality by Nissan signing the MoU. Nissan's anchoring at Trivandrum is eventually looked at more of its associated partners showing interest in opening their centre at Technopark. In order to meet the futuristic demand, the importance of associating with IT co-developers like Taurus/ Carnival with Technopark stands very relevant.

To give a glimpse on the Financial status of Technopark during FY2017-18, revenue has increased to Rs 99.25 crores while operating & other expenses have increased to Rs 56.48 crores. Net surplus after operational cost and bank loan interests came up to Rs 42.77 crores, while after depreciation of Rs 32.18 crores, we clocked an income over expense of Rs 10.58 crores (For detailed analysis, Financial Audit Report is attached).

Major milestones by Technopark in FY17-18 are as follows:

- Foundation stone for the 1st IT building at Technocity laid on 27th October 2017 by Hon'ble President of India, Shri Ram Nath Kovind.
- Suntec IT Campus at Technocity foundation stone laid on 1st September 2017 by Hon'ble Chief Minister of Kerala, Shri. Pinarayi Vijayan.

- Lease Agreement executed with US based MNC H&R Block, world's leading taxation company on 28th March 2018.
- Lease Agreement executed with Taurus Investments Holdings for Taurus Downtown project, on 14th March 2018.

Let me sincerely express my gratitude towards the State for its untiring support and guidance. I wholeheartedly thank Team Technopark for their sincerity & hard work till date.

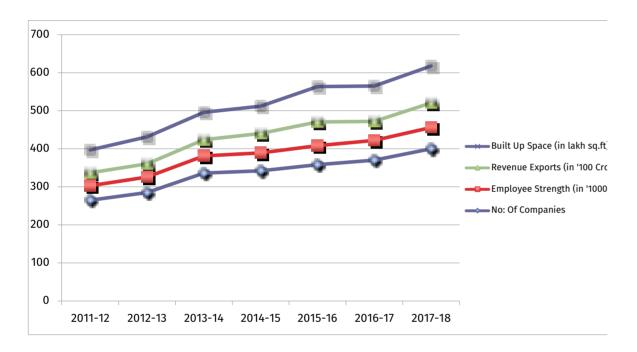
Hrishikesh R. NairChief Executive Officer, Technopark



GENERAL INFORMATION

Year on Year

Year	2011-12	2012-13	2013-14	2014-15	2015-16	2016-17	2017-18
No: Of Companies	265	285	336	342	358	370	400
Employee Strength (in '1000 count)	38	40.52	45.39	47.1	50	51.86	56
Revenue Exports (in '100 Crore)	34	34.93	42.5	51	62.5	50	64.5
Built Up Space (in lakh sq.ft)	60	71	72	72	93	93	97




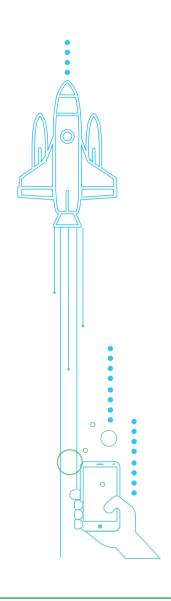
TE	CHNOPARK - TOTAL AREA	TECHNOPARK - BUILT UP SPACE		
PHASE I	153.54 acres - (SEZ 31 acres)	PHASE I	6.18 M SQ.FT	
PHASE II	86 acres - (SEZ 86 acres)	PHASE II	2.45 M SQ.FT	
PHASE III	HASE III 90.12 acre - (SEZ 48 acres)		1.00 M SQ.FT	
TECHNOCITY	424 acres - (SEZ 141 acres)	PHASE IV		
KOLLAM 4.46 acres (SEZ 4.46 acres) + 40 acres KSITIL Owned SEZ Land		Kollam	0.10 M SQ.FT	
TOTAL	758.12 acres (SEZ 310.46 acres)	TOTAL	9.7 M SQ.FT	

TECHNOPARK PHASE I

A. The total extent of land in Phase I is 153.54 acre with a mix of SEZ and DTZ Area.

Sl.No.	Extent of Land	Mode of Acquisition	Location
1	50 acres	Purchased from University of Kerala Phase I (A)	Karyavattom (Attipra Village)
2	92.42 acres	Land Acquisition Phase I (B)	Attipra, Kazhakootam / Menamkulam Villages
3	1.22 acres	Negotiated purchase for developing water source Phase I (C)	Attipra Village
4	9.9 acres	Land Acquisition Phase I (D)	Aakkulam (Attipra Village)





B. Companies in TECHNOPARK Owned Building

Companies in Bhavani Building

Companies in Bhavani Building					
Allianz Cornhill Information Services P Ltd.					
Envestnet Asset Management India Pvt. Ltd.					
Navigant BPM (India) (P) Ltd.					
Orisysindia Consultancy Services LLP					
Ronds Business Solutions Pvt. Ltd.					
Technocuz Software Solutions Pvt. Ltd.					
UST Global					
Veristics Networks Pvt. Ltd.					
Companies in Chandragiri Building					
Allianz Cornhill Information Services P Ltd.					
IBS Software Services P Ltd.					
Speridian Technologies P Ltd.					
Cognitive Computing Services Pvt. Ltd.					
Companies in Gayatri Building					
Aegis Ltd.					
Alamy Images India Pvt Ltd					
CapResults Digital Communications Pvt. Ltd.					
Clinipace Clinical Research Pvt. Ltd.					
Cosmeer Technologies Pvt. Ltd.					
DSI Technologies Pvt. Ltd.					
EYME Technologies Pvt. Ltd.					
Grid Design Solutions Pvt. Ltd.					
Optiologic Technologies Pvt. Ltd.					
Palnar Transmedia Pvt. Ltd.					
Pentacircle Informatics Ltd.					
RM Education Solutions India Pvt. Ltd.					
Reflections Infosystems Pvt. Ltd.					
Sweans Technologies Pvt. Ltd.					
Se- Mentor Solutions Pvt. Ltd.					
Tata Elxsi Ltd.					
Virtus IT Services Pvt. Ltd.					
Companies in Nila Building					
Accel Frontline Ltd (Accel Transmatic Ltd.) (Ushus)					
Artin Dynamic Controls Pvt. Ltd.					

Attinad Software Pvt. Ltd.
Arackal Digital Solutions India Pvt. Ltd.
Akira Software Solutions Pvt. Ltd.
Aten India Software Solutions Pvt. Ltd.
Bizzon Info Solutions Pvt. Ltd.
Creace Technologies Pvt. Ltd.
Dimensions Cybertech India P Ltd.
ECOWhite Agricultural Engineering & Technology Services Pvt. Ltd.
Elsys Intelligent Devices Pvt. Ltd.
Gadco Software
Gemini Software Solutions Pvt. Ltd.
Gescis Technologies Pvt. Ltd.
Hueray Technologies Pvt. Ltd.
Hepsoft Technologies Pvt. Ltd.
Inapp Information Technologies (India) Pvt. Ltd.
Indriya Technologies Pvt. Ltd.
iTraitz IT Solutions Pvt. Ltd.
IBS Software Services P Ltd.
Integral Business and Investment Solutions Pvt. Ltd.
Inometrics Technology Systems Pvt. Ltd.
Innure Infotech Pvt. Ltd.
IIC Web Solutions Pvt. Ltd.
Kerala State Co-operative Tourism Federation Ltd.
LMB Insurance Brokers Pvt. Ltd.
Macrosoft IT Solutions (India) Pvt. Ltd.
Mirox Cyber Security and Technology Pvt. Ltd.
Medinova Tech Pvt. Ltd.
MWA Technologies Pvt. Ltd.
Magnicode Solutions Pvt. Ltd.
Noratel India Power Components Pvt. Ltd.
Noon Technologies Pvt. Ltd.
Pivotsys Technologies Pvt. Ltd.
PIT Solutions Pvt. Ltd.

Navigant BPM (India) Pvt. Ltd.
Standout IT Solutions Pvt. Ltd.
Sparkling Design and Infotech Pvt. Ltd.
Swami Cyber Solutions Pvt. Ltd.
Suntec Business Solutions Pvt. Ltd.
Stabilix Technologies Pvt. Ltd.
Sookshmatech Integral Techno Solutions Pvt. Ltd.
Toonz Animation
Technocrats Appliences Pvt. Ltd.
Triv Software Pvt. Ltd.
Testhouse India Pvt. Ltd.
TRENSER Technology Solutions (P) Ltd.
Techrista Systems Pvt. Ltd.
TBF Technology Pvt. Ltd.
US Technology International Pvt. Ltd.
Vanilla Networks Pvt. Ltd.
Xpetize Technology Solutions Pvt. Ltd.
Zestybeanz Technologies Pvt. Ltd.
Companies in Pamba Building
Palnar Transmedia Pvt. Ltd.
Proudeon Internet Solutions Pvt. Ltd.
Navigant BPM (India) Pvt. Ltd.
RR Donnelley India Outsource Pvt. Ltd.
Companies in Periyar Building
Compu-Needs IT Solutions Pvt. Ltd.
SFO Technologies (P) Ltd.
E-Team Inforation (I) Pvt. Ltd.
SequoiaAT India Pvt. Ltd.
Companies in Park Centre Building
National Association of Software & System Companies (NASSCOM®)
YMATES Technologies Pvt. Ltd.
AIBI Technology Pvt. Ltd.
Enffie Technologies Pvt. Ltd.
Exponential Digital Solutions Pvt. Ltd.
KBS Technologies Pvt. Ltd.
Twinsway Technologies Pvt. Ltd.
Companies in Thejaswini Building
3E Information Technology Solutions Pvt. Ltd.
Assuretech Business Solutions Pvt. Ltd.
Azinova Technologies Pvt. Ltd.

Ariva Med Data Infotech Pvt. Ltd. Allianz Cornhill Information Services P Ltd. Aiestir Technologies (P) Ltd. Aegis Ltd. Astrums Technologies Pvt. Ltd. Brillio Technologies Pvt. Ltd. Benefitalign Tehnologies Pvt. Ltd. Binary Fountain Solutions India Pvt. Ltd. Biz Intel Solutions Pvt. Ltd. Bital Software Solutions Pvt. Ltd. Cell Technologies Pvt. Ltd. Conglomerate Web Technologies Pvt. Ltd. Connected IO Pvt. Ltd. Castel Technologies Pvt. Ltd. Cinch Business Solutions Pvt. Ltd. Cognitive Computing Services Ltd. Digits Lab Solutions Pvt. Ltd. Experion Technologies (India) Pvt. Ltd. EYME Technologies Pvt. Ltd. Ernst & Young LLP Eurozapp Technologies Pvt. Ltd. Elementz Engineers Guild Pvt. Ltd. Engineff India Technologies Pvt. Ltd. Enfin Technologies India Pvt. Ltd. Flip Media Pvt. Ltd. Founding Minds Software Pvt. Ltd. Faith Infotech India Pvt. Ltd. Gridzone Software Solutions Pvt. Ltd. GD Innovative Solutions Pvt. Ltd. Geotrans Technologies P Ltd. Hiworth Solutions (P) Ltd. Hug Digital Pvt. Ltd. Industron NanoTechnology India Pvt. Ltd. Iboson Innovations (P) Ltd. ICFOSS Itrades Financial Services Pvt. Ltd. Idynamics Ltd. Innovation Incubator Advisory Pvt. Ltd. Information and Communication Technology Academy of Kerala- ICT Academy Kerala Medical Services Corporation Kerala State Health & Family Welfare Society (NRHM)

ł	Kottackal Business Solutions Pvt. Ltd.
	Kerala State Information Technology Mission KSITM)
	Kerala Startup Mission (Technopark Fechnology Business Incubator)
ŀ	Kreara Solutions Pvt. Ltd.
l	s-apps Solution Pvt. Ltd.
I	Middle East Technologies Pvt. Ltd.
I	Mozanta Technologies Pvt. Ltd.
1	Nortech Infonet Pvt. Ltd.
1	Nu Aire Systems Pvt. Ltd.
1	Nextlive Technologies (P) Ltd.
1	Netshore Software Pvt. Ltd.
(Ospyn Technologies Pvt. Ltd.
-	OZTERN Technology Pvt. Ltd.
	Ocs Software And Engineeering Solutions
	Phykons Solutions Pvt. Ltd.
F	Pit Solutions Pvt. Ltd.
F	PI DIGI-LOGICAL Solutions Pvt. Ltd.
F	Pixel Margin Software Pvt. Ltd.
F	Prayan Infotech Pvt. Ltd.
F	Prayan Animation Studio Pvt. Ltd.
(Q Burst Technologies Pvt. Ltd.
(Quintessence Technologies Ltd.
(Qbiq Studios LLP
F	Reynex Software Pvt. Ltd.
F	Rain Concert Technologies Pvt. Ltd.
F	RR Donnelley India Outsource Pvt. Ltd.
٢	Suntec Business Solutions (P) Ltd.
9	Solutino Technologies Pvt. Ltd.
9	Simplogics Solutions Pvt. Ltd.
٥	Satmetrix Software and Systems India Pvt. Ltd.
(Gree Anand Travel Technologies Pvt. Ltd.
(SRS Global Technologies (P) Ltd.
9	Shree Deepam Infotec Pvt. Ltd.
9	Speridian Technologies P Ltd.
9	Software Technology Parks of India (STPI)
9	Brishti Innovative Computer Systems Pvt. Ltd.
9	Sigtech Wireless Technologies Pvt. Ltd.
5	Siroco Technologies Pvt. Ltd.
5	Spotwriters Technologies Pvt. Ltd.
_	Software Incubator Pvt. Ltd.
1	Trentasoft Technologies Pvt. Ltd.

Trivand Technologies Pvt. Ltd.
Travenleo Info Solutions (India) Pvt. Ltd.
Techvantage Systems Pvt. Ltd.
Techband Technologies Pvt. Ltd.
Three Seas Infologics Pvt. Ltd.
Techfaya Innovations Pvt. Ltd.
Thinkpalm Technologies Pvt. Ltd.
US Technology Inter Pvt. Ltd.
Vinvish Technologies Pvt. Ltd.
Vimeg Square Technologies Pvt. Ltd.
White Oval Technologies Pvt. Ltd.
XMINDS INFOTECH Pvt. Ltd.
Ylem Infotec Pvt. Ltd.
YSC Engineering Services (P) Ltd.
Zafin Software Centrefor Excellence Pvt. Ltd.
Zen Aspirations Pvt. Ltd.
Zoondia Software Pvt. Ltd.
Company owned Building
IBS Software Services (P) Ltd.
Quest Global
Tata Elxsi
Tata Consultancy Services
Private Building
AMSTOR Building
Acolade
Air Event
Amstor
Applexus Software
Anchako consultacy Services
Animation Media
AOT Technologies
Bizzon Info Solutions
Entomo Technologies
Emin Soft Technologies
Empower Labs (P) Ltd.
ERS Technology
Faciliar Tachnologies
Eseller Technologies
Four Spots Interactive
Four Spots Interactive
Four Spots Interactive Hages Business Solutions

Kraftvoll Technologies (P) Ltd.
Labglo Technologies LLP
Nocon Solutions
Perfomatix
Sequoia AT India (P) Ltd.
Spericon Technologies
Standout IT Solutions
TKM Infotech
Travelsoft Solutions
Unity Xpert
VBIS India (P) Ltd.
White Pearl Web
WB21
Webential Digilab (P) Ltd.
YMA Soft Integrate Delivery
M2 BUILDING
M Square
Somnoware Healthcare Systems
Sinura Health Information
Travancore
Hi-Point Connect
Stackon Technologies
Nettonix
Qurech Global Solutions
PADMANABHA BUILDING
Calmove
Calmove Device Driven
Device Driven
Device Driven GES Infloblox

Need Street Sea view support Systems (P) Ltd. Confianz Information Technologies Pvt. Ltd. Analyse Digital Business Solutions Pvt. Ltd. LEELA BUILDING Aptara Learning (P) Ltd. Allianz Cornhill Information Services Asianet Satellite Communications Aushim Soft Bmuse Flytxt Mobile Solutions Pvt. Ltd. Focal 3 D + H Solutions Icon Clinical Reseach India Mobatia Technology Mckinsey (Visual Graphics) Muthoot Pappachan Neologix Software Solutions Nocme Technologies Oracle India Perfomatix Solutions Pvt. Ltd. Polus Software RMESI RP Tech soft International Saturn Systemwares Sristhi Innovative Triassic Solutions Pvt. Ltd. Tata Elxsi



C. Current Status of Land Allotment in Phase I

Sl. No	Company Name	Land Allotted (in acres)
1	Amstor Information Technology	0.95
2	Aushim Soft	3.55
3	Leelalace Infopark	1.97
4	C-DAC	1.75
5	IBS Software Services (P) Ltd SEZ	5.26
6	IIITMK	0.96
7	M ²	2
8	NISH	9.9
9	Roots Corporation (Ginger Hotel)	1
10	Sea View Support Systems (P) Ltd. - Softex	0.7
11	Tata Consultancy Services - TCS	40.15
12	Tata Elxsi Ltd.	2.75
13	Quest Global Engineering Services	1.86

D. Industrial Modules already created by Technopark

Sl. No	Building Name	Area in Sq.ft.	Year of Completion
1	Pamba	36,000	July 1994
2	Periyar	36,000	July 1994
3	Nila	4,69,500	April 1997
4	Chandragiri	60,000	December 2000
5	Gayatri	1,50,000	March 2002
6	Bhavani	5,50,000	December 2002
7	Thejaswini	8,50,000	February 2007
	Total	21,51,500	

E. Industrial Modules so far created by companies in the Leased Lands

Sl.No	Company Name	Land Allotted (in acres)	Building Area in Sq.ft.	Yr of Completion
1	Amstor Information Technology	0.95	44,500	December 1998
2	Aushim Soft	0.95	37,000	April 2007
	Austrilli Soft	2.60	4,60,000	August 2009
3	Leelalace Infopark	1.97		Work to commence
4	C-DAC	1.75	3,00,000	2012
5	IBS Software Services (P) Ltd SEZ	5.26	4,20,000	A 2008
6	IIITMK	0.96	38,000	July 2011
7	M ²	2.00	45,000	September 2004
,	M		20,000	2016
8	NISH	9.90		
9	Roots Corporation (Ginger Hotel)	1.00	35,000	September 2006
10	Sea View Support Systems (P) Ltd. - Softex	0.70	50,000	October 2005
		2.15	57,500	August 2000
44	Tata Canaultanau Canicaa TCC	12.00	3,25,000	November 2007
11	Tata Consultancy Services - TCS	26.00	SEZ(A)-3,57,310 & SEZ(B) 3,70,217	SEZ(A)-2015 & SEZ(B)-2017
12	Tata Elxsi Ltd.	2.75	1,31,000 (Old + New-76000)	2007 & 2015
13	Quest Global Engineering Services	1.86	4,50,000	March 2011

F. Space Created by Technopark for other support facilities

Sl.No	Building Name	Area in Sq.ft.	Year of Completion
1	Park Centre	60,000	July 1995
2	Restaurant & Cafeteria	17,000	December 1995
3	Guest House	16,000	March 1996
4	Club House	60,000	December 1997
5	Technomall	23,500	May 2000
6	Reception Building	3,000	December 2011
	Total	1,79,500	



TECHNOPARK PHASE II

Technopark Phase II is a captive SEZ Campus leased out to UST Global and Infosys. Out of 86 acres, 50 acres is leased out to Infosys and 36 acres to M/s UST Technology International (P) Ltd for creating their own IT Infrastructure.

Sl. No	Extend of Land	Mode of Acquisition	Location	Remarks
1	86 acres	Land Acquisition Phase II	Attipra Village, Kulathoor	Leased out to Infosys and UST Global

	Industrial Modules so far created by companies in the Leased Lands				
Sl. No	Company Name	Land Allotted (in acres)	Building Area in Sq.ft.	Yr of Completion	
1	US Technology International (P) Ltd.	36.00	7,58,000	2015	
2	Infosys	50.00	15,26,000 (IT Space) & 8,22,000 (MLCP)	SDB 1- 2009; SDB 2- 2011; SDB 3- 2015; MLCP- 2015; SDB 4- Work In Progress	
	Sub Total	86.00	22,84,000 (IT Space)		

1 UST PHASE II			
Building No. In Sq.ft. No. of Occupancy as on date Full Occupancy			
1	7.56 lakh sq.ft.	2,800 employees	7,400 employees

	2 Infosys PHASE II				
Building No.	In Sq.ft.	No.of Occupancy as on date Full Occupancy			
SDB 1	1,51,000				
SDB 2	2,01,000	5,000 employees	10,000 employees		
SDB 3	3,82,000				
MLCP	8,22,000	Completed & Opened			
SDB 4	7,92,000	Work In Progress	5,000 employess		

	3 Technopark Space Request Queue as on 18th March 2017			
Technopark	Phase I			
(a)	IT Built up Space	121		
(b)	(b) SBC 42			
Technopark	Technopark Phase III			
(a)	IT Built up Space	95		
(b)	SBC	73		

TECHNOPARK PHASE III

Technopark Phase III comprises of total extent of 90.12 acres with the mix of SEZ and DTZ area. As the first stage of development, Technopark has developed 1 million sq.ft of IT SEZ building which is pre LEED certified, and also the largest of its kind in the State.

	Industrial Modules already created by Technopark			
Sl.No Building Name Area in Sq.ft. Year of Completion				
1	Ganga	40.00.000	201/	
2	Yamuna	10,00,000	2014	

Sl.No	Extent of Land	Mode of Acquisition	Location
1	90.12 acres	Land Aqcuisition Phase III	Attipra Village Kulathoor

	Companies in Yamuna Building		
Sl. No	Company Name		
1	ACSIA Technologies Pvt. Ltd.		
2	Accubits Technologies (P) Ltd.		
3	Addant Systems Pvt. Ltd.		
4	Adhoc Technologies Pvt. Ltd.		
5	Alokin Software Pvt. Ltd.		
6	Anytime Business Support Centre Pvt. Ltd. (Triv Software)		
7	Applexus Technologies		
8	Autram Infotech Pvt. Ltd.		
9	Centre Cube (P) Ltd.		
10	Conscience Business Solutions Pvt. Ltd.		
11	Cronos Consulting India		
12	CYBOSOL (Nuevalgo Solutions Pvt. Ltd.)		
13	Cycloides Technologies Pvt. Ltd.		

14	Diagonal Technologies (P) Ltd.
15	DP Industrial Design & Services (India) Pvt. Ltd.
16	ERAM Infotech Pvt. Ltd.
17	ESC Utility Services Pvt. Ltd.
18	Faaby Technologies Pvt. Ltd.
19	Fingent Technology Pvt. Ltd.
20	Good Methods Software Solutions Pvt. Ltd.
21	Globcom Solutions Pvt. Ltd.
22	H & R Block (India) Pvt. Ltd.
23	Inapp Information Technologies (P) Ltd.
24	Interland Technologies
25	Infospica Consultancy Sevices
26	Jouvertmatics Technologies
27	Kvaliteta Systems and Solutions (P) Ltd.
28	Labglo Technologies LLP
29	Litmus7 Systems Consulting (P) Ltd.

30 Livares Technologies (P) Ltd 31 Lu Rui & Co Services Pvt. Ltd. 32 Lumicel Technologies (P) Ltd. 33 Luminescent Software Pvt. Ltd. 34 Macrosoft IT Solutions India Pvt. Ltd. 35 Muble Solutions Pvt. Ltd. 36 Nexgensm Software Services Pvt. Ltd. 37 Naga Info Solutions (P) Ltd. 38 Open Systems Traverse India Pvt. Ltd. 39 PIT Solutions Pvt. Ltd. 40 Quest Global Engineering Services Pvt. Ltd. 41 RSGP Consultancy Services (P) Ltd. 42 Socius Innovative Global Brains (P) Ltd. 43 Somnoware Health Care Systems Pvt. Ltd. 44 Sparknova Pvt. Ltd. 45 Subhosting Innovations Pvt. Ltd. 46 Syntrio Technologies 47 Techversant Infotech Pvt. Ltd. 48 Tata Elxsi Ltd. 49 Trueway Infotech LLP.		
32 Lumicel Technologies (P) Ltd. 33 Luminescent Software Pvt. Ltd. 34 Macrosoft IT Solutions India Pvt. Ltd. 35 Muble Solutions Pvt. Ltd. 36 Nexgensm Software Services Pvt. Ltd. 37 Naga Info Solutions (P) Ltd. 38 Open Systems Traverse India Pvt. Ltd. 39 PIT Solutions Pvt. Ltd. 40 Quest Global Engineering Services Pvt. Ltd. 41 RSGP Consultancy Services (P) Ltd. 42 Socius Innovative Global Brains (P) Ltd. 43 Somnoware Health Care Systems Pvt. Ltd. 44 Sparknova Pvt. Ltd. 45 Subhosting Innovations Pvt. Ltd. 46 Syntrio Technologies 47 Techversant Infotech Pvt. Ltd.	30	Livares Technologies (P) Ltd
33 Luminescent Software Pvt. Ltd. 34 Macrosoft IT Solutions India Pvt. Ltd. 35 Muble Solutions Pvt. Ltd. 36 Nexgensm Software Services Pvt. Ltd. 37 Naga Info Solutions (P) Ltd. 38 Open Systems Traverse India Pvt. Ltd. 39 PIT Solutions Pvt. Ltd. 40 Quest Global Engineering Services Pvt. Ltd. 41 RSGP Consultancy Services (P) Ltd. 42 Socius Innovative Global Brains (P) Ltd. 43 Somnoware Health Care Systems Pvt. Ltd. 44 Sparknova Pvt. Ltd. 45 Subhosting Innovations Pvt. Ltd. 46 Syntrio Technologies 47 Techversant Infotech Pvt. Ltd.	31	Lu Rui & Co Services Pvt. Ltd.
34 Macrosoft IT Solutions India Pvt. Ltd. 35 Muble Solutions Pvt. Ltd. 36 Nexgensm Software Services Pvt. Ltd. 37 Naga Info Solutions (P) Ltd. 38 Open Systems Traverse India Pvt. Ltd. 39 PIT Solutions Pvt. Ltd. 40 Quest Global Engineering Services Pvt. Ltd. 41 RSGP Consultancy Services (P) Ltd. 42 Socius Innovative Global Brains (P) Ltd. 43 Somnoware Health Care Systems Pvt. Ltd. 44 Sparknova Pvt. Ltd. 45 Subhosting Innovations Pvt. Ltd. 46 Syntrio Technologies 47 Techversant Infotech Pvt. Ltd.	32	Lumicel Technologies (P) Ltd.
35 Muble Solutions Pvt. Ltd. 36 Nexgensm Software Services Pvt. Ltd. 37 Naga Info Solutions (P) Ltd. 38 Open Systems Traverse India Pvt. Ltd. 39 PIT Solutions Pvt. Ltd. 40 Quest Global Engineering Services Pvt. Ltd. 41 RSGP Consultancy Services (P) Ltd. 42 Socius Innovative Global Brains (P) Ltd. 43 Somnoware Health Care Systems Pvt. Ltd. 44 Sparknova Pvt. Ltd. 45 Subhosting Innovations Pvt. Ltd. 46 Syntrio Technologies 47 Techversant Infotech Pvt. Ltd. 48 Tata Elxsi Ltd.	33	Luminescent Software Pvt. Ltd.
36 Nexgensm Software Services Pvt. Ltd. 37 Naga Info Solutions (P) Ltd. 38 Open Systems Traverse India Pvt. Ltd. 39 PIT Solutions Pvt. Ltd. 40 Quest Global Engineering Services Pvt. Ltd. 41 RSGP Consultancy Services (P) Ltd. 42 Socius Innovative Global Brains (P) Ltd. 43 Somnoware Health Care Systems Pvt. Ltd. 44 Sparknova Pvt. Ltd. 45 Subhosting Innovations Pvt. Ltd. 46 Syntrio Technologies 47 Techversant Infotech Pvt. Ltd. 48 Tata Elxsi Ltd.	34	Macrosoft IT Solutions India Pvt. Ltd.
37 Naga Info Solutions (P) Ltd. 38 Open Systems Traverse India Pvt. Ltd. 39 PIT Solutions Pvt. Ltd. 40 Quest Global Engineering Services Pvt. Ltd. 41 RSGP Consultancy Services (P) Ltd. 42 Socius Innovative Global Brains (P) Ltd. 43 Somnoware Health Care Systems Pvt. Ltd. 44 Sparknova Pvt. Ltd. 45 Subhosting Innovations Pvt. Ltd. 46 Syntrio Technologies 47 Techversant Infotech Pvt. Ltd. 48 Tata Elxsi Ltd.	35	Muble Solutions Pvt. Ltd.
38 Open Systems Traverse India Pvt. Ltd. 39 PIT Solutions Pvt. Ltd. 40 Quest Global Engineering Services Pvt. Ltd. 41 RSGP Consultancy Services (P) Ltd. 42 Socius Innovative Global Brains (P) Ltd. 43 Somnoware Health Care Systems Pvt. Ltd. 44 Sparknova Pvt. Ltd. 45 Subhosting Innovations Pvt. Ltd. 46 Syntrio Technologies 47 Techversant Infotech Pvt. Ltd. 48 Tata Elxsi Ltd.	36	Nexgensm Software Services Pvt. Ltd.
39 PIT Solutions Pvt. Ltd. 40 Quest Global Engineering Services Pvt. Ltd. 41 RSGP Consultancy Services (P) Ltd. 42 Socius Innovative Global Brains (P) Ltd. 43 Somnoware Health Care Systems Pvt. Ltd. 44 Sparknova Pvt. Ltd. 45 Subhosting Innovations Pvt. Ltd. 46 Syntrio Technologies 47 Techversant Infotech Pvt. Ltd. 48 Tata Elxsi Ltd.	37	Naga Info Solutions (P) Ltd.
40 Quest Global Engineering Services Pvt. Ltd. 41 RSGP Consultancy Services (P) Ltd. 42 Socius Innovative Global Brains (P) Ltd. 43 Somnoware Health Care Systems Pvt. Ltd. 44 Sparknova Pvt. Ltd. 45 Subhosting Innovations Pvt. Ltd. 46 Syntrio Technologies 47 Techversant Infotech Pvt. Ltd. 48 Tata Elxsi Ltd.	38	Open Systems Traverse India Pvt. Ltd.
41 RSGP Consultancy Services (P) Ltd. 42 Socius Innovative Global Brains (P) Ltd. 43 Somnoware Health Care Systems Pvt. Ltd. 44 Sparknova Pvt. Ltd. 45 Subhosting Innovations Pvt. Ltd. 46 Syntrio Technologies 47 Techversant Infotech Pvt. Ltd. 48 Tata Elxsi Ltd.	39	PIT Solutions Pvt. Ltd.
42 Socius Innovative Global Brains (P) Ltd. 43 Somnoware Health Care Systems Pvt. Ltd. 44 Sparknova Pvt. Ltd. 45 Subhosting Innovations Pvt. Ltd. 46 Syntrio Technologies 47 Techversant Infotech Pvt. Ltd. 48 Tata Elxsi Ltd.	40	Quest Global Engineering Services Pvt. Ltd.
43 Somnoware Health Care Systems Pvt. Ltd. 44 Sparknova Pvt. Ltd. 45 Subhosting Innovations Pvt. Ltd. 46 Syntrio Technologies 47 Techversant Infotech Pvt. Ltd. 48 Tata Elxsi Ltd.	41	RSGP Consultancy Services (P) Ltd.
 Sparknova Pvt. Ltd. Subhosting Innovations Pvt. Ltd. Syntrio Technologies Techversant Infotech Pvt. Ltd. Tata Elxsi Ltd. 	42	Socius Innovative Global Brains (P) Ltd.
45 Subhosting Innovations Pvt. Ltd. 46 Syntrio Technologies 47 Techversant Infotech Pvt. Ltd. 48 Tata Elxsi Ltd.	43	Somnoware Health Care Systems Pvt. Ltd.
46 Syntrio Technologies 47 Techversant Infotech Pvt. Ltd. 48 Tata Elxsi Ltd.	44	Sparknova Pvt. Ltd.
47 Techversant Infotech Pvt. Ltd. 48 Tata Elxsi Ltd.	45	Subhosting Innovations Pvt. Ltd.
48 Tata Elxsi Ltd.	46	Syntrio Technologies
10 100 200 200	47	Techversant Infotech Pvt. Ltd.
49 Trueway Infotech LLP.	48	Tata Elxsi Ltd.
,	49	Trueway Infotech LLP.

50	Twinline Technology (P) Ltd.
51	UP Skill Consultancy
52	Yarab Technologies (P) Ltd.
53	Zyxware Technologies
54	Ergonomics Communication & Information Technologies Pvt. Ltd.

	Companies in Ganga Building					
Sl. No	Company Name					
1	Allianz Cornhill Information Services (P) Ltd.					
2	E-Team Informatica India Pvt. Ltd.					
3	Infoblox Technical Support & Software Development Pvt. Ltd.					
4	Epica Studio					
5	Navigant BPM (India) (P) Ltd.					
6	Q Burst Technologies Pvt . Ltd.					
7	RM Education Solutions India (P) Ltd.					
8	Speridian Technologies Pvt. Ltd.					
9	Thoughtline Technologies (P) Ltd.					


Industrial Modules so far created by companies in the Leased Lands					
Sl. No	Company Name	Land Allotted			
1	ARIVA MED DATA Infotech Pvt. Ltd.	4.63 Acres			
2	Corporation of Trivandrum	37 Cents			
3	Speridian Technologies Pvt. Ltd.	2 Acres			
4	Standout IT Solutions Pvt. Ltd.	1 Acre			
5	State Bank of Travancore (SBT)	3 Acres			
6	The Kerala Academy for Skills Excellence (KASE)	1 Acre			
7	VINVISH Technologies Ltd.	1 Acre			
8	Virtus IT Services Pvt. Ltd.	2 Acres			
9	Taurus Investment Holdings, LLC	19.73 Acres			

TECHNOCITY

Technocity has acquired a total extent of 424 acres of land at Pallippuram with a mix of SEZ and DTZ area for its "TECHNOCITY" project which is promoted as an integrated campus. An extent of 100 acres have been ear marked for Knowledge City concept.

Sl. No	Extent of Land	Mode of Acquisition	Location
1	424 acres	Land Acquisition thru fast track process	Pallippuram, Melthonnackal, Veiloor, Andoorkonam Villages

SL No	Company Name	Land area			
1	ШТМК	10 Acres	non SEZ		
2	KASE	5 Acre	non SEZ		
3	SUNTEC	10 Acres	SEZ		
4	TCS	97 Acres	non SEZ		



TECHNOPARK KOLLAM

Technopark, Kollam obtained the Co-developer status on July 2015 after which 1st, 2nd & 3rd Floor were furnished as plug & play options with 27 SBC modules of various sizes ranging from 600 to 1000 sq.ft.

Industrial Modules already created by Technopark Kollam (Ashtamudi)						
Sl.No.	Sl.No. Building Name Area in Sq.ft. Year of Completion					
1	Ashtamudi	1,00,000	2014			

Sl. No.	Company Name
1	Awdar Software Solutions LLP
2	Billionbrand Pvt. Ltd.
3	Centree Technologies Pvt. Ltd.
4	Cloud Plus Technologies Pvt. Ltd.
5	Cyangits Solutions Pvt. Ltd.
6	Cyberia Softwares Pvt. Ltd.
7	Dime Technologies Pvt. Ltd.
8	Icelab Solutions Pvt. Ltd.
9	Incredible Visibility Solutions Pvt. Ltd.
10	Infoxtron Labs Infonet Pvt. Ltd.
11	M/s Entregar Solutions Pvt. Ltd.

12	Nemtec Instruments Pvt. Ltd.
13	Quiits Technologies Pvt. Ltd.
14	Redeemer Technologies Pvt. Ltd.
15	Rootlet Technologies Pvt. Ltd.
16	Sopetel Technologies Pvt. Ltd.
17	Swaliha Information Technology Pvt. Ltd.
18	Tech Store Solutions Pvt. Ltd.
19	Twixt Technologies Pvt. Ltd.
20	Ventura Systems Pvt. Ltd.
21	Waferchips Technosolutions Pvt. Ltd.

Details of Land acquired / allotted / available during 2017 - 2018										
				Land allotted to Companies		Area Reallotted & Cancelled due to Master Plan Changes				
Sl. No	Projects	Acquired	New		Re-Allottment		Cancellation			
			Company Name	Land Extend (in acres)	Company Name	Land Extend (in acres)	Company Name	Land Extend (in acres)		
1	Phase I	0		0			0			
2	Phase II	0		0			0			
3	Technocity	0		0			0			
4	Phase III	0	Taurus	19.73	Standout IT Solutions (P) Ltd.	1	Zafin Software Centre of Excellence Pvt. Ltd.	1		
	TOTAL	0		19.73		1		1		

MAJOR HIGHLIGHTS



Technocity Launch

The launch of Technocity/First IT building Foundation Stone laid by Hon'ble President of India, Shri. Ram Nath Kovind on 27th October 2017. Technocity, a 400 acre campus, with its first Government IT building of 2 lakhs sq.ft.





SunTec

SunTec Campus Foundation Stone laid by Hon'ble Chief Minister of Kerala, Shri. Pinarayi Vijayan at Technocity on 1st September 2017. SunTec, a 10-acre campus with its first IT building of 3.4 lakhs sq.ft.

HERALDING THE NEW WAVE OF THE DIGITAL ERA

Taurus

Lease agreement executed with Taurus Investments Holdings on 14th March 2018. Taurus Downtown Trivandrum Projects at 20 acres with 33 lakhs sq.ft. IT space and 18 lakhs sq.ft. commercial space.







H&R Block India

Lease agreement executed with H&R Block, the US Giant, world's leading taxation company on 28th March 2018. 27,000 sq.ft IT built up space allocated for 300 employees for their IT backend operations.

Golden Leaf Award 2017





Hrishikesh R. Nair, Chief Executive Officer, Govt. IT parks-Kerala & Vasanth Varada, Marketing Manager, Technopark, Trivandrum receiving Future Kerala Brand Awards 2017-The Most Vibrant Brand of Kerala, from Alphons Kannanthanam, Minister of State (Independent Charge) for Tourism & IT, Govt. of India; Also seen are: Fabian Hamilton, Member of Parliament, & Shadow Minister for Defence, Peace and Disarmament, UK., and Ranjit Srivenkatesh, Managing Editor, Future Kerala financial daily.





PROJECT UPDATES

Office Space At Gayathri Roof Top

Work Order Value: Rs. 462.05 lakhs

(Civil - Rs. 295.79 lakhs, Electrical - Rs. 103.07 lakhs, HVAC - Rs. 63.19 lakhs)



Technopark had implemented office spaces for Kerala Startup Mission at Roof Top of Gayathri Building in Technopark Phase-I campus. The project was executed through multiple agencies dividing the works by their nature under the technical consultancy of Technopark. The project was conceived as an initiative for promoting startups in Technopark. The project is nearing completion. There are altogether 19 office modules.

SITC of Chiller and Cooling Tower at Thejaswini Building

Work Order Value: Rs. 92.16 lakhs

Technopark had installed 350 TR water cooled screw chiller unit, 350 TR counter flow cooling tower with connected piping, valves and accessories and integration with the existing chiller plant at Thejaswini Building in Technopark Phase-I campus. The project was executed by M/s Sterling and Wilson Pvt Ltd under the technical consultancy of Technopark. The work was essential for improving the capacity and efficiency of the chiller plant at Thejaswini Building. The project was completed successfully on December 2017.



200kWp Roof Top Grid Connected Solar Power Plant at Ganga/Yamuna IT building, Technopark Phase-III

Work Order Value: Rs. 114.93 lakhs



Technopark had implemented a 200kWp Roof top Grid Connected Solar Power Plant at Ganga/ Yamuna IT building Technopark Phase-III. The work was executed by KELTRON under the technical consultancy of ANERT. The project was conceived as a green initiative of Technopark and inorder to partially fulfil the renewable energy purchase obligation of Technopark. The project was completed in March 2018. This plant has generated 148MWh energy till date.

Technopark Office at Ganga Building, **Technopark Phase-III**

Work Order Value: Rs. 20.64 lakhs (Civil - Rs. 13.81 lakhs, Electrical - Rs. 2.60 lakhs, HVAC - Rs. 4.23 lakhs)

In order to address various issues or complaints at Phase III IT building (One Million Sqft) and Phase III campus, Technopark had constructed a separate office space at First Floor, Ganga building Technopark Phase-III. The project was executed through multiple agencies under Technopark. The project was completed and commissioned successfully on March 2018.











Road Works at Southern Side of Technopark Phase-III

Work Order Value: Rs. 1456.16 lakhs

Technopark has constructed internal roads connecting various land parcels in Technopark Phase III campus. The work is inclusive of construction of two box culverts, crossing a branch of Thettiyar thodu. Construction of road works are completed and construction of box culverts are in progress.

Creation of IT space at the Park Centre basement floor

Work Order Value: Rs. 91.33 lakhs (Civil – Rs. 47.33 lakhs, Electrical – Rs.20 lakhs, HVAC – 24 lakhs)

In order to create more IT space, an area of 4850 Sqft has been created by suitably partitioning the entire space in the base floor of Park Centre. The created space was already leased to the various IT companies. The project was executed through multiple agencies by dividing the works by their nature under the technical consultant of Technopark. The project was completed in March 2018.



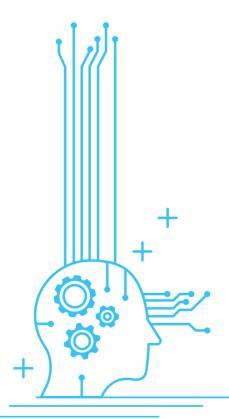


ADMINISTRATION UPDATES

Security in Technopark

As a part of strengthening the security system inside Technopark, the Police department has deployed State Industrial Security Force (SISF) at major locations inside the Technopark Phase I campus from 5th October 2017 onwards. The 40 member team comprises of Sr.Civil police officers and Civil police officers (including women) deployed round the clock.






Creche facility in Technopark

Technopark has setup a Creche facility within Technopark Phase I campus for toddlers of various age groups from 6 months to 3 years. The creche has a capacity to occupy upto 70 children at a time. The creche is currently operated by M/s.Eurokids.







E-toilets in Technopark

Technopark has set up e-toilets for public use at various locations inside Phase I and Phase 3 campuses. The e-toilets are installed and maintained by M/s. Eram Scientific Solutions Pvt. Ltd.

Recreation in Technopark

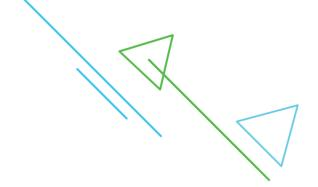
Both the gents and ladies gymnasiums inside the Technopark Club underwent a facelift and few more equipments were also added. The annual Club tournament was conducted for Technopark Companies and swimming classes were conducted for the employee's kids at the time of school vacation. Apart from this Karate, Zumba and Yoga classes are also conducted.

A new recreation centre has been set up in Technopark Phase 3 campus also

The 15th Technopark Premiere League (TPL) cricket tournament was conducted among Technopark companies. 128 teams participated in the tournament.

Park Centre office in Phase 3 campus

Park Centre, the administrative office in Phase 3 campus was completed and was inaugurated by IT-Secretary on 15th March 2018. The administrative office is situated in the first floor of 'Ganga' building.



MARKETING UPDATES



H&R Block officials meeting CM



Cycloides Inauguration



Embassy Taurus visit



Faya Port80 Disrupt 2017 Summit



Gitex 2017



IPL Winners with Rishiraj Singh IPS



Onam celebrations



Felicitation by Dr. Shashi Tharoor MP



UN Delegation



Tech Express - Flag off



Trenser Inauguration



US senators visit

High power IT committee - Kerala meeting



World Environment Day 2017



Parliament standing committee - Study visit programme



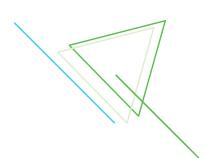
Voluntary blood donation - Best Institution Award for Technopark



Carnival agreement signoff for their new IT Building in Technopark phase I



ISO Certification of Cyberdome



AUDITORS & BANKERS

INTERNAL AUDITORS

M/s K. Venkatachalam Aiyar & Co Chartered Accountants "SRINIKETAN", P.B No. - 12, Chettikulangara Thiruvananthapuram-695 001

STATUTORY AUDITORS

M/s Philip and Mathew Chartered Accountants 15/31 Akshaya, Lane Adjacent to HP Petrol Pump, Vellayambalam, Thiruvananthapuram-695 010

BANKERS

State Bank of India

Technopark Campus, Kariavattom, Thiruvananthapuram

South Indian Bank Ltd.

Corporate Branch, Thampanoor, Thiruvananthapuram

Federal Bank

Nanthencode Branch, Kowdiar, Thiruvananthapuram

ICICI Bank Ltd.

Padmanabham, Technopark Campus, Kariyavattom, Thiruvananthapuram



FINANCE UPDATES

Phillip & Mathew



15, 15/31, "Aksrosja" G. 18, Rugmin Amma tone Vellopiorepiem, Tevandrum 695 010 Tyll 0471-231" 411 mail phy pandmathew@pasianchodiaicon www.phylomathew.com.org.m

CHARTERED ACCOUNTANTS

INDEPENDENT AUDITORS: RÉPORT

Electronics Technology Parks - Kerala Thiruvananthapuram

We have audited the accompanying financial statements of Eléctronics Technology Parks - Kerala (Technopark), which comprise the Salance Sheet as at March 31, 2018 and the Income and Expenditure Account for the year then ended, and a summary of significant accounting policies and other explanatory information.

Management's Responsibility for the Financial Statements

Management is responsible for the preparation of these financial statements in accordance with the Travencore-Cochin Literary Scientific and Charitable Societies Registration Act, 1955. This responsibility includes the design, implementation and maintenance of internal control relevant to the preparation of the linancial statements that are free from material misstatement, whether due to fraud or error

Auditor's Responsibility

Our responsibility is to express an opinion on these financial statements based on our audit. We conducted our audit in accordance with the Standards on Auditing issued by the Institute of Chartered Accountants of India. Those Standards require that we comply with ethical requirements and plan and perform the audit to obtain reasonable assurance about whether the financial statements are tree from material misstatement.

An audit involves performing procedures to obtain audit evidence about the amounts and disclosures in the brancial statements. The procedures selected depend on the auditor's judgement, including the assessment of the risks of material misstatement of the financial statements, whether due to fraud or error. In making those risk assessments, the auditor considers internal control relevant to the entity's preparation and fair presentation of the financial statements in order to design middle procedures that are appropriate in the circumstances. An audit also includes evaluating the appropriatemess of accounting policies used and the reasonableness of the accounting estimates made by management, as well as evaluating the overall presentation of the financial statements.

We believe that the audit evidence we mive obtained is sufficient and appropriate to provide a basis for our audit opinion.



Oplinión

We report that:

- a) We have obtained all the information and explanations which, to the best of our knowledge and belief, were necessary for the purpose of our midit.
- b) In our opinion, proper books of account as required by law have been kept by the Society so far as appears from our examination of the books of account;
- c) The Balance Sheet and Income and Expenditure Account deal with by this report are in agreement with the books of account;
- d) In our opinion, and to the best of our information and according to the explanations given to us, the said Balance Sheet and Income and Expenditure Account, read together with notes thereon, give a true and correct view in conformity with the accounting principles generally accepted in India:-
 - Insofar as it relates to the Balance Steet, of the state of affairs
 of the Society as at 31st March, 2018 and
 - Insular as it relates to the Income and Expenditure Account, of the excess of Income over expenditure for the year ended on that date.

Place Thirpyananthappram

Date: 1.5 SEP 2018

No.

For PARTIES ANATHER Charles of the obtains Line Head, Nic 1903465

R.G. Mattile ov Philaner Alric berelop, No. 418459

36 •••

6

ELLCTRONICS TECHNOLOGY PARKS - REHALA

BALANCE SHEET AS AT \$151 MARCH, 2016

		Current Reporting Fer	Hod	Previous Report	ting Ferlad
PARTICULARS	Schedule As at 3141 Earn			August 3 Let Ma	nch 2011
		ł	t	٠	. 1
1	2				
SOURCES OF 1 UNIDS					
(i) Čapdal I und	A	7,26,00 98,998		6,14,00,98,998	
Income & Expensione Account		(46.29.63.26)]	6.79,71,35,737	[56.88 35 469 <u>]</u>	5 57 (2,6) 52
(2) Corpec/General Fund	0		3 13,37,13,477		2,65 64,68,07
(3) Geprui Reserve	c		1 19.22 344		11048 54
(4) Non-Correct Liabilities					
(a) Long-form Borrowings	D	2,24,25,91,368		2,46,17,15,791	
(5) Differ Long Com Lubidian	I	F9,541,451,192	7,07 50,10,550	92,25,14,105	1,25,17,73,69
(5) Current Laborities					
Jay Swording Creditions	F	10,97,10,920		953,09,103	
The Other Cornect Lubbles of	г	555,67,565	16,48,54,345	P\00\22'0\2	15,50,98 17
TOTAL		_	13,14,36,40,593	<u>-</u>	11,77,79,66,86
APPLICATION OF FUNDS					
[1] Hon-Cumpet Assab					
(a) Fund Assets					
[i] Lengther Assets	н	9,64,66 R6 463		9,34,14,98,208	
(a) Capital Work and Improve	1	40,0784,586		21,60,61,130	
(b) Long form Lodes and Advances	,	1 13 31 31 636	11 41 21,62,907 _	1,10,75,34 515	10,66 51,63,95
(2) Comerti Asserta					
(a) Surely Deblam	ĸ	37,67,23 129		31,51,78,264	
(b) Cash and cash equipments	L	84,05,58,977		37 36,91,353	
(c) Short-term Loans, and Advancas;	м	555,47,25,400	1,73,15,07,596	47,79,74,199	1,11,27,32,71
IOTAL			15.14.58.44.849		11,77,79,06,14

As per our Hepon of even cyclianismed

Trynyanan mapulam September 15 2018

M. Sive sandor (MS) Charman Board of Governors Secretary (Liegeneers & IT Dept) Technopers

ACCHOLOGY A

Chief Execusive Officer

For Philip and Marrow Clastered Accountarity (Firm Reg. Ho 2026415)

Government of Kerala

Jayanih L Grief Finance Officer & Treasurer Тербенрей

5,5000,0500 Recreiony Rogistrer Technopera

K.G.Mathew FGA Perman(Mem No.C18419)

ELECTRONICS TECHNOLOGY PARKS - KERALA

MCOME AND EXPENDITURE ACCOUNT 1 ROM 01-04-2017 to \$1-03-2018

PARTICULARS	Schodule	Current Reporting Period	Previous Reporting Period 2015-17
	•		t ,
l. Revenue from Operations	N	92.04,40,109	82.25,90,19
. Other Protome	٥	1 89,49,40G	1 87,30,64
I. Total Ravenus		99,25,72,515	94,13,23,63
V. Operating and Other Expense			
Employee Senefite Expense	r	3,72,84,810	2,75,27,94
Office Administration Expense	r.	3.31.43 093	2 55,05 17
Campus Operational Expense	Ħ	10,27 R9 630	7,54,08,24
Campus Maintanence Espense	28	12,77,63,062	17,30,10,69
Mhá Mruchara Support Espanas	٢	5,62 60,225	5.67 29 50
Promolional Expense	Ů.	58 79 148	9 53,52
Finance Coss	ν	26,21 98,371	24,02,38,10
Total Operating and Other Expense		56,48,48,339	54,94,93,25
V. Surplus/(Deficia) before Depreciation		42,77,24,176	\$40,50,70,54
Depreciation and Amortization Expense	W	32 18,51,958	33 70,35,3
Éscasa of Income over il approjulpure		19,58,72,268	5,48,85,2
Significant Accounting Policing	×		
Notes on Accounts	Y		

As per but Hopen or even calls anaened

Thiorementhapurem September 15,2018

For Philip and Mathew Chamered Accountants (Firm Reg. No.0028488)

Stremment of Kerala

M Swazania IAS

Cherman Board of Governors

Sporolary (Electronics & (T Gept)

Jayanih L Chief Finance Officer & Treasurer Technopark

Exervalsar. Socretory-Registran Tegy chark

Chief Executive Officer

Terchnorpook

K.G.MatawiFCA Partner/Mem No.018459)

HERALDING THE NEW WAVE OF THE DIGITAL ERA

SCANIU.DE PAR

ELECTRONICS FECHNOLOGY PARKS - REBALA

SCHEDINES FORMING PART OF BALANCE SHEET AS AT 31st MARCH, 2018 AND DICOME AND EXPENDITURE STATEMENT FROM 01-04-2017 TQ 31-03-2018

CONTROLLES TO BALANCE SHEET AND INCOME & EXPENDITURE STATEMENT

	Current Person 2017-19 F	PF6-AOUR PARIOG 2015-17 7
A, Capital Fund	`	`
As Por Last Belance Sheet	6,14,00,58,998	5,39,00,56,998
Add. Received the rights year from Government of Kerata	1,12,90,00,000	15,00,00,000
Total of Capital Fund	7.25,00.98,998	6,14,00,95,998
(necome, 8, Expenditive Account		
As per last Balance Sheet Adoquets ((56,88,05,469)	160,48,26,595;
Encerts of Income over Expenditure during the year Provi Penod Adjustment	10,58,72,208	5,48,85,200 (1,88,94,107)
Bearing of Income & Expenditure Account	[48,29,63,261]	(56,88,35,469)
Total	6,79,71,35,737	5,57,12,63,529
R. Corpus (Ceneral Fund		
As Por Last Balance Sheet Additional	9,65,84,68,077	2,67 84,64,053
Net Deposit Preceived during the Year	47,72,45,400	(7,59,96,976)
Total of Corpus/General Fund	3.13.27.13.477	2.55.64.88.077
C_CupitaLR4usev4		
As Per Last Balance Sheet Astrol. etch	1,10,48,545	1,10,48,545
Winter Brick of Ada Software & Senrices Pit Hd- Pampa Penyai Society	6.97,365	
Wife Back of Indsoft Infoles & Services Ltd: Nills: Secrety	1.76 434	
Total of Capital Reserve	1,19,22,344	1,10,48,545





	Current Paried	Prévious Persod
	7917-16	2046 47
	t	₹
U. LONG-1 M/M BOTOMINION		
(1) Term Friend From Banks - Sequied,		
Physick - Thepsymm - Cacara Bank Alc No 1836		/ 94,43,644
Phase III - Federal Bank A/c No 3988	39.12 70.664	41 63,79,310
Phase III - South Indian Bank Alc No R5	1, 12,69,27,061	1,21 09,70,695
Phase III - South Indian Bank Alc No R6	32,42,79,696	35 12,97,900
Injeresi Accrued on Termiticans Terail	33,82,278	42 58,467
(2) From other peries	1.34.57.74.593	2,05,43,93,015
Little from Control Recala - Hayegured	2,10,00 000	2.40.00.000
Interest Accrued on Lipan from Gont of Kerala	2.15,00 000	7,10.00,000
As per last palance sheet	37,58,22,775	37.58 22,775
Telal	39.88,22.775	39,60,22,775
Total of Long-Term Borrowings	2,24,25,97,168	2,45,12,15,791
C. Other Long Term Liabilities		
Advance for Land- Tearish: Dept	5,58,00,000	5 55,00,000
Advance From KSITII, for S.B.C Technopsiik KoRam	5,00,00,000	5.00,00,000
Profestion Infrastruction Development Fund - KSUM	-	4.00.00.000
Louin From Moperk	-	15.00,00.000
T-BII: Unnsion A/c	1,81 96,402	1,81,96,402
Deposit Received:		
Modules / Blog	52 73 14,394	47,709/6179
Eléktrobby Commercian	13.36,37,975	12,75,78,063
Deposit for Other Purposes	27,44,621	24,52,171
Secretly Deposit	56,94,300	13,63,340
Tel Connection	3,08,000	3,06,500
Wales Charges	22,500	22 500
Total of Other Long Term Liaburies	79.34.43.192	92,25,14,105
F. Sundry Creditors		
Sundry Creditors - Contracts / Assats	7.10.10.701	5,85,05,911
Sundry Cradinors - Expanses	7,04 97,785 1,87,35,740	1,35,38,724
Sundry Chedran - Others	2.04.77.254	2,31,95,068
Total of Sundey Creditors	10.97.19.620	9,53,39,103
	10,22,14,020	2,44,44,193
G. Other Current Habilities		
Rolomon Money Payable	3.90,93,898	4,72.22,184
Earnest Morery Deposit	91,51,529	80,27,796
Drillers and Taxes Physide	78,45,395	47,41,241
Sundry Delikors with Credit (Salance	50,56,6e3	50 61,966
Fotal of Other Current Habitities	5.51.47.565	5,00,53,017









The report of the factor of the part of the 1445 2019			1	Tachenda Canpet, Interese.	şi.	[[TazzaniT
Rebellah N. Pinel Appel	#747-6-130-sd	٦.	 		ŀ	i i	CALS III CALS	Others carrols in cook	 - -	. mrino	:
41		ACONOMI DARROT PRE	months of the Total	M - F31 Ab 2011	12	Special services	ALL PARTY		ACCORDANG AS PA	метлиты	118411-14
4450407943		240.11.724		36.125.862	; ; !	1189421	ALTENIAR		TILE BY	NAMES.	SUMMER OF THE PARTY OF THE PART
Supplied on the second	NAME AND ADDRESS OF	LEVER	ş.	10.00000	-	PERMIT.	STANTAGE ST	İ	1 X 4 1 1 0 1 0 1 0 1 0 1 0 1 0 1 0 1 0 1 0		#50E14.34
Community State Available Pro-	200 M (M)	-37		187.81	ť	10000	0000		1800 S.D.	- FELLER	EMAIN!
ACTUAL STREET,	WELL S	400	1	187 H X 18	H.	Substants.	****		H.WWT	4,020,011,	はないない。
Topography (September 1988)	1878/RG	8000		1111111	ķ	1,72,02.17	1000	 _L		decision,	*********
De/1/6/2004 100 1/6/2010	1. 1880	25,040.42	BC 42	HWW.	-¦	- 1000 H	21/264	12,000	WWW.	CTRIC	200 NA
- Continue to the second		1		1543	١	단취	574	Ì	A. 1	1,46013	
TABLET TO SECTION AND AND AND AND AND AND AND AND AND AN	1 10000 L	180 CB	% 	PAR PARE	Ϊ			Ì	. ,	M200,000	10000000
AMPRILL I	Races	1	;	V-85	2	M. 1957.	1 1 1	Í 	12.61 0.31		į
The constitution of the contraction of the contract	1 1 2 1	2000	-35%	1800	1	が出版	14800	H.	65,00		KENOW
PLANT ON BACCHING	- MUSSAN	347,833	39,12,944	ZIMETOTO	··	. 1980/ddg.	2,410,62	1000	- WASTE	SATABLE PIL	300 120 020
Contact Spiritage of the Contact of	NEW WORLD	64		1,51,19,10;	Ä	, Kont	Metho		, massing,	N. A.	24000
Concension Consultation Co.	. Ligaron.	1	 	148800	÷.	東市湖	1967	į	172000	1. ATTAIN	HOMBE
	1995	ij		. LAB	ķ	मू	: :	l-		ų,	1
(31400 to 41	1,500			(i) (i) (i)	1	50.20%	408721	j	R (2)		123.42
- ALCORONOCIONAL -	bath.e.	200	!	MARCH III	į	2302738	1962(90)		14.14.14.	20000	2000
į	2. In MATAIR	1	opt or an	200		. 44 11 44 11 1	W	1000000	b - b 3b and Bad	ORA BARRAMA	B 24 14 M 2 M





Electronics Technology Parks - Karata Technopara Campus, Texandrum Schedule to Balance Sheet as at 31-03-2018

Schedule - L. Capital Work-in-Programs			(Rupeas)	
Particulars	As at 01.04.2017	Additions during the Year	Transfers/Adjustments	As at 31,03.2019
Capital Work in Progress - Kotath	5.91,341,759		5,67.02.362	30.32.436
Capital Work in Progress- Phase III	72,71,67,550	8 42,43,951	4,82.42,056	16,31,69,455
Captal Work in Progness-Shinya	40,91,412		40-01,412	
Captal Work in Progress- Technolity	1.68.03,052	23,33,02,511	3,23,43,816	21,77,61,747
Captal Work in Progress-Travancica Hull-Pain Certie	40,764			4 0.764
Capital Work in Progress - Phase I	69.13,554	5.57,05,649	6°0,6€ €8,1	4,52,80.184
Grass Total	21,60,81,130	37,32,52,121	15,90,28,665	43,02,84,566





	Current Period 2017-18	Previous Pariod 2015-17
	₹	₹
3. Long-term ISBN 388-3944-004	•	`
Unsecured, considered good		
Mobilization Advances	9,16,17,4%	3,27,84,699
Department of Electronics-Loan	9,90,00 000	3,60,00,000
Secretly Depois is:	6,31,43,464	6, 17,91,890
Advance Paid for Capital Morks	4,35,28,593	8 80,56,419
Work Dapasi	98.47.42.348	89,49,91,647
Total of Long-larm loans and advances	1,13,31,31,838	1,10,76,24,615
K. Sundry Dublors		
(Universities), represented good)		
Sundry Deblors	29,51,00,066	21 19,35,521
Sundry Deblors under RR/Vacation and legal Notice	7 78,98.534	7,74,39,241
Other Treele Receivables	37,74,509	2,57,51,502
Total of Sunday Deblors	37.62,23.109	\$1,51,28,264
L. Cash and cash equivalents		
Balances with banks	11,62100,197	12,75,06,827
Fund Deposis	77,43 64,880	19,61,52,526
Total of Cash and cash equivalents	84,05,38,077	\$2,56,59,353
M. Short-burgs I gaves and advances		
Unsecured, considered good,		
Prepaid Exponses	22,42,123	27,01,338
Special Tohsidar Add &A Urvi	1,17,74,359	1,17,74,359
tvius Electronics & Semiconductor Association (IESA	32,12,550	
# Fates Event	37,09,840	
Fostival Advance-Onam	24,000	2 22 000
Swy ce Tax Recovable	1,00 80,826	5,57,80,917
Asset Purchase/Paternal Valuation)	13 26,365	12,05,274
TOS Recencible	46,12 50,151	27,92,28,962
GST - Input Tue Crest	3,94,023	
Cyber Park, Kozhikoda	1,22,96,198	1,10,22,460
Kerala State Info: Technology Infra Ltd	60.81 789	57,25 087
Kerala State IT Maradan	5,25,265	5.25.745
Intoparti - Koch	18,31,625	56 72,531
Kerala Start Up Mission (7-18);		1 16,407
Total of Short-term loans and advances	51,47,25,419	47,39,34,599





	Current Period	Previous Period 2018-s7
	₹	
н. куудодудот и <u>рептооп</u>		
(a) Operating revenues - Rent i Lestes Courges		
Rent for Madulin/Rusiang	71,53,40,840	66,97,91,649
Rent for Covered Car Park Area	1,43,04,774	1,34,93,101
Land Lease Annual Charges	46,60,620	64,8\$ 904
Ar Conditioning Charges	9,64,88,014	9.01.92.761
Operation and Maintenance income	11,54,37,875	11,54,46,768
Total	94,38,55,123	69,54,08,163
(b) Operatog revenues - Others		
Business Sonice Income	48,26,225	49 59 7
Forthopark Club-Revenue	81,31,960	42,00,394
Revenue Share From Guest House	37,94,130	15,59,615
Cost of Tandai Forms	5,90 741	7,49,665
Λαντιτούη Spice Of Time	3 03,502	4,74,930
UG Dout Charges	2,80,000	9,81,234
Surcharge In: Detuyed Peymentalseni)	92,62,577	1,09,02,057
Others	44,88,831	39,24,843
Total	2,97,87,986	2,71,85,008
Total of Revenue from Operations	97,36,23,169	92,25,93,191
Q. Other Income		
Interest Income	1 85,49,496	1,87,30,645
Total of Other ancome	1,88,49,408	1,87,30,845
C. Engloyee Remedia Suprime		
Splanes and Wages	3 40,05,918	2,38,41,705
Staff Walters ("zpenses	32,88,892	36.86,735
Total of Employee Benefits Experse	3,72.94.810	2.75.27,944
Q.Office Administration Expense		
Postage & Yalephona Charges	17.66,054	57,67,908
Travelling Expense & Conveyance Charges	40,13,199	38,19,089
Printing And Stationary	9,65,009	11,88,742
Loga & Professional Charges	28.19 760	49.78,1(A
Administrative Experiment	1 55,33 943	1.37,55,675
Fechnocity-Inaugration Expense	81,04 863	-
Total of Office Administration Capense	3,31,43,993	2,55,95,178
R.Camous Cogrational Expense		
Small Business Centre Papentes	40,120	7,00,667
Expense For Uteres	7,48,16,859	5,73,21,705
Оунницары Европчик	1,64,81,497	1,81,06,753
Rates Taxes 6: Insurance Chargos	1,14 71,154	43,06 715
Total of Compus Operational Expense	10,27,69,536	7,54,34,340









	Current Period 7017-18 7	Prayique Period 2018-17 7
S. Camputs Milahts na Ros Islands		
Surfacility Engantser	7,15,58,775	6,43,68,064
House Keeping Expense Campus Upkeep Expense	0,50,39,041 2,00,71,248	2,57,44,340 3,26,96,268
Total of Campus Maintenance Capenie	12,72,63,062	12.39.10.592
T. Intrastructure Support Excense		
Operation & Maintenance Experies	1.87.58.738	64,09,471
AMC Charges	1,13.26,813	1,15,65,145
Repairs and Maintenance Expensit	2,81,96,674	3 87 54,891
Total of Infrastructure Expense	5,67,40,225	5,47,29,507
U. Promotional Expense		
Advortise-mont Charges	12,14,750	6,540,00
Promousing Exponses	46,64,395	3,03 521
Total of Promotional Expense	\$6,79,148	9,50,521
V. Finance Code		
Interest expense	20,21,98.371	74,02,36 °CE
Total of Finance Costs	20,24,96,571	24,02,38,108
W. Depreciption and Amo <u>rtization Expense</u>		
Department of languing Assets	32,18,51,968	.53 70,35,313
Total of Capmication and Amortization Expense	32,58,51,968	33,79,35,313





Schedule X

Significant Accounting Policies forming part of the Ralauce Sheet and Income and Expenditure Account for the year ended 31" March 2018.

1. Basis of Preparation of Accounts: -

The accompanying financial statements have been prepared in accordance with the historical cost conventions and on account basis. Accounting policies have been consistently applied except where a newly issued accounting standard is initially adopted or a revision to an existing accounting standard requires a change in the accounting policy hitherto in use.

2. Revenue Recognition: -

Incomes have been recognized on accrual basis. However, where the ultimate collection tacks certainty, the revenue recognition is postpoped.

1. Fixed Assets and Depreciation: •

- 3.1 Fixed Assets are carried at cost of acquisition less depreciation. Cost of fixed assets includes all expenses who fly and exclusively meant for acquiring/creating fixed assets.
- 3.2 Depreciation has been charged on written down value method. Proportionate depreciation has been charged in respect of assets capitalized / auquired and sold during the year. Depreciation has been arrived at as per the rates provided in Nehedule H of the accounts.
- 3.5 With respect to assets purchased on surrender of space by the vacating costoners, the cost has been amortized over a period of 36 menths for old facility and 48 months with respect to new facility at phase III premise considering the wear and tear of assets to which it is put to use in the IT industry.

4 Gavernment Grants: -

- 4 | Government grants in the nature of contribution towards capital expenditure (to the extent utilized in the year) are treated as Capital Fund.
- 4.2 Government grants for meeting the revenue expenditure are accounted against the corresponding exponditure and the net expenditure is disclosed in the Income and Expenditure Statement.
- 4.3 During the year an amount of Rs 108 crores has been received as Capital Grant in asd front Government of Kerala and the same is shown under Capital Fund Account.









- 4.4 Revenue Grant of Rs. J. Crore received for promotion activates has been accounted under the head proportional expenses.
- 4.5 An amount of Rs 4 erores received during 2016-17 and classified under Other Long-Term Liabilities from Incubation Infrastructure Development Funds KSHM has been reclassified under Capital Fund

5. Stocks: -

Stock of Stationery items being very insignificant, has not been quantified at the end of the year and the entire purchase has been taken as consumption for the year.

6. Retirement Benefits: -

- 6.1. Leave salary and Gratuity are accounted as and when paid and on provision for the same has been made in the accounts.
- 6.2. Eligible Employees receive benefits from provident fund, which is a defined benefit plan. Both the eligible employee and the Technopark society makes monthly contributions to the provident fund plan equal to a specified percentage of the covered employees' safary.
- Lease premium receipts for the land leased on long term hasis to co-developers are credited to Corpus Fund/General Fund (Schedule II)






Schedule Y

Notes on Accounts forming part of the Ralance Sheet and Income and Expenditure Account for the year cuded 31" March 2018.

- Previous year's figures and accounts have been re-grouped or re-classified wherever found necessary to conform to current year's classification.
- 2. Figures have been rounded off to the rearest Rupee.
- Electricity, Water and DG charges are shown as the net of dehit and credit and disckwed under the head Campus Operational Expenses. (Schedule R)
- 4 Property tax: -The corporation of Thiruvananthapuram had issued assessment order for Thejaswini for the period from 2rd half of 2007-08 to 1rd half of 2008-09 @ 6% of Annual Rental Value and thereafter @ 18% from 2rd half of 2008-09 to 2rd half of 2010-11. Technopark submitted request to the Tax Appeal Standing Committee, Corporation of Thiruvananthapuram to reduce the tax rate to 6% as per the existing norms and as directed by Secretary, LSGO, the Chairman of the Tax appeal Standing Committee assued an order No ZA4/ZA1/1813/2010 dated 24.12.2016, as per which, Technopark poid the property tax not 2rd half of 2017-18 to the Corporation of Trivandrum and got beknowledged Subsequently the above order of the committee dated 24.12.2016 was concelled by the decision of the Corporation Council vide letter Na ZA4/1815/10 dated 96.12.2017, in view of the above cancellation, Technopark filled a Writ Petition in W.P. (C.) No 3344/2018(F) with the Honble High Court of Kerala and also Technopark has submitted reply to the counter petition filled by the Corporation before the Bon'ble High Court. The posting for the hearing is awaited.
- 5 Surcharge for delayed payments (a) 5% PM has been calculated on Rem & Utilities and definted to the customers' accounts as recoverable. Interest (a) 6% pairs provided to customers on Power Deposit.
- 6 No provision for additional compensation, if any, payable for land acquisition has been made. Whenever the concerned authority makes a demand, the same shall be paid.











7 An amount of Rs 13,20,365f-shown under Current Assets represents assets valued by PWD which are subject to anction process subsequent to the eviction on account of non-settlement of thes by customers.

	(Rupees)
AARIC Technologies Pvt Ltd	12,05,274
Jyothimony M P (Flancer Panthal)	22,576
Emerald Beauty Parlout	5,015
Artin Dynamic Controls Private Limited	87,50H
Total	13,20,365

8. Service tax Update: -

SI, NO	56(Y No	Period Cavered & Issue	Order	Status
1	72/2011- STIC GENTARY IN 97 10 7011	Compression, Service Tax respect a notice requiring Technopark to show cause as to othy Rx 15.79 course should not be recovered from Technopark into 2010-21 along with interest & penalty. The Commissions assessed this amount by lenging Technopark assessed this amount by lenging Technopark assessed the amount by lenging technopark assessed the amount by lenging technopark assets. "Business Support Chegoris" against Remning of Immurable Property" which is being followed.	demanding, Rv 5/99 errores Invends wereine tax along with interest At penalty	demand based on the pre-
2	4) \$1 2014	Interest & Penalty refund	Fechnopark filed the releast application between the Asso. Commissioner for the felonal of interest and pensity on service tax amounting to Ha 4.57 ander the feral loans and Advances. The Asso. Commissioner passed an order rejecting the refund application.	was rejected by the Contentwomer Appeals As per the decision of the Contentwomer shifts and the Contentwomer shifts and the 27 47 2017 with peoples to a similar case under institisation No. 41/2016. Technoparis had an appeal before the CLSTAT. Bungalore pleading exemption under nomination 41/2016. ST dated 22/9/2016.





3	ST(COMMSR)	2012-13, 2010-14-2; 2014-15 1 Activity to not renting hat fluctures Support Sensions 2 Deemed interest at hank interest rates in rent deposit to the methodal under facility value 3, four Operator Service 4 Non-pagement of tax as service recipiont Mechanism 3, Reverse change mechanism		1 For 2012-19 - [Reply filed, personal bearing held, order is availed. 2 For 2013-14 & 2014-15 - Reply filed and waiting for personal Scannig.
1	93(2015 ST (Contest)	reil	Commissioner (Appex Complete the demand of service tan of the 9.15 cropes mentioned in redice 56 9.07015-5.1 (cromor) dated 13.04 (crys) without considering the reply liked	Bangstor on 30th June 2016
3	SCN 1202013 ST(ADC) JEOUTE 2017 SCN 123(2014 ST(JC) JE 22 09 (SU4 SCN 220/2015 ST(ADC) JE 22 10 (SU5	2012-23 to 2014-15 Service Tax ander Management, Mantherance or Repon Service (M/s. Nila Society)	Schi Sceiety got partial favorable parter up to 10.06/2017 vide 0.4-0 54.55.56.57.58 & 59/8 0.4102 (0.12.7017 date of reside 14.07.7018) and was decaded aparot the swenty from 0.107.2017.	filed against the order of Assi Commissioner with Commissioner (Appeals),
6	SCN #2015 S1(AC) #112 08 2015	Ineligible CENVAT credit availed and unlazed during 3003-11	Asst Commissioner	Appeal filed against the order was rejected by the Commiscener Appeals. Technopeak has filed in appeal against the order of Commiscener (Appeals) with CESTAT, Hangabor on 10.07.2018

Note: - Technopark had made interest and penalty amounting to Rs 4,57 crores during 2013-14 towards nonpayment of service tax of Rs.8.19 crores on time on land lease down payment. The Service tax of Rs.8.19 crores was subsequently collected from the customers and remitted in tetal. Interest and penalty paid by Technopark was not collectable and for which Technopark filed an appeal and correspondingly also filed a refund application with the Service tax department based on the Finance Bill 2017. The department has passed favorable order dated 20/03/2618 to Technopark and returned Rs.4.57 crores









9. Software Lechnology Parks of India: -

Ferbinopark bild received an annount of Rs 2.1 erures as Ioan and Rs 90 takins as grant in nid during 1995-94 from Govt of Kerala. As per agreement dated 28/02/1994, Rs. 3 groves received above was advanced to Software Technology Packs of Initia (STPI) as interest free loan for setting up a Natellite Earth Station of Technopark. The repayment of loan was to be made from the surplus generated from the earth station. Since no amount has been received from STPI till date. Technopark took up the matter as different levels and vide letter No STPI/TM/2016-17/ FAG dated 4th July 2016 STPI has requested Technopark to convert the loan into Grant in Aid and so no provision for interest has been made in the brooks from 2016-17 movands. Recently on 20th March 2018. Technopark has written a letter to the Secretary. Dept. of Electronics & Information Technology, Ministry of Communication and Information Technology, Govt. Of India, New Dethi and received a seply from them to direct the request to the Director (Expenditure), Ministry of Emance, Department of Expenditure, New Dethi which was forwarded to them on Func 20th, 2018. We have received the acknowledgement for the same and we are waiting for their reply on the subject.

10. Land Acquisition: •


- 10.3 An amount of its 7.50 lakhs has been paid on 13-05-2001 to The District Collector, frivandrum as Stamp Duty on land acquired for Technopark. Since payment of Stamp Duty is exempted as per G O (P) No. 93/99 datest 28.06.1999, the amount of Rs 7.50 lakhs has been shown as recoverable from The District Collector. An amount of Rs 67.50 lakhs towards establishment charges for land acquisition has been shown payable to The District Collector.
- 10.2 An amount of Rs 1.17 Crores is shown as receivable from the Special Tabsildhar LA and the same is shown under Short Term Linans and advances. The amount has been kept with the account of the E.A acquisition office since the land acquisition for Phase III is not completed.
- 11. During the year 2017-18 an amount of Rs 7.95 lakes being amount irrecoverable have been charged to Operational Expenses and grouped under the head Campus Operational Expenses (Schedule II). However continued efforts are in place to recover to amount to the extent possible.

- 12. During the year 2017-18 an amount of Rv 10.18 lakes representing old unclaimed creditors and Earnest Money Deposit for the period from 1998 to 2014 have been written back under the head other income.
- Long Term loans and Advances of Rs 113.31 Crores includes Rs 86.97 Crores placed as Work Deposit before KSEB towards enhancement of 110 KV Substation
- 14. Status of Term loans as on 31" March 2018.

Name of Itank	Loan Aprovat (Rupos in Ipkhs)	Lean Outstanding as on \$1703/2018 (Rupecs in lakbs)	Security for Loan
Cantra Bank	3,300.00	Nil	Sanctioned for the construction of Thejaswini Building, The lean is secured on the equitable mortguge of 3.90 acres of land valued at more than its 75.00 lakes and the proposed building thereon. The loan has been closed during 2017-18.
Consectium Hanking Arrangement South Indian Bank Ltd Federal Bank Ltd	17313.70 4386 30	14511.16 3912.71	For the purpose of basic infrastructure development and Green IT building in Teclutopark. Phase 111. The Inam is secured on the equitable mortgage on all immovable properties admeasuring 20,34 acres of land with building proposed to be constructed and infrastructure facilities of the security on / of the right, title, interest and hypothecation of all moveable assets building present and future admired out of the term loan sanctioned. The consortium loan taken over by South Indian Bank on 27,06,2015, and Federal Bank on 14,03,2016, as consortium banking arrangement of Lease Rental Discounting Term Joan.









15. Jacome Tax Update: -

Assess Vear	Startus	Comments
2008-09	Assessment Completed.	Return for Rs. 18 50 tables as set to be released
2009-10	Assessment Completed	Order (to 143/11) it: 30.15 (0.11) was proved after denying the status (to 12.4). Income was assessed at Rs 11.78.61.716 and a demand for Rs 1,60.34,479 (inclusive of refund of interest obready granted Rs 32,17,836) was reped and it was paid on 07.01 (2012). Appeal against the fielder filed and CHI(A) wife index at 06.01.7012 attained the claim for 12.4, status. The department is not appeal between HAT (finder giving effect to the rather of CHI(A) is yet to be received. Reland dise as on the date Rs.8,24.14.450 plus interest.
2010-11	Assessment Completed	The status of the assessment is the same as in 2009-10 assessment. But the refund of Rs. 1,22,93,832 plus integes of Rs. (5,32,6)8 (Total Rs. 3,42,31,490) determined under order role 141(3) dit 14-07,7013 was adjusted against the demand of 2009-10 assessment and the Salance refund of Rs. 21,05,726 plus integes Rs. 2,14,013 (Total Rs. 21,19,739) determined under order di 24,29,2014 was adjusted against iterated for 2010/12 assessment. Hamphiliter was a demand for Rs. 1,96,07,822 as per r
2011-12	Assessment Completed	the original order us 143(1) dt.14.02.2013, as per the consequential order us 250 dt.24 09 2014 on demand is pending. Assertive denigd the status of pharmals originization. As per the order us 143(3) dt.11 09 2017 read with under unique septem. 154 dt.08.08.2014 and other adjustment of refund of 2010-33 assertional amounting to 8x 21,09,739 (refued 8x 21,05,726 plus extensit amounting to 8x 21,09,739 (refued 8x 21,05,726 plus extensit 8x 21,04,011). The demand pending is 8x 21,05,726 plus extensit 8x 2,00,011]. The demand pending is 8x 2,05,25,478. Against this addition to this a sum of 8x 1,17,11,330 representing refund at 2009-10 axis and 8x 88,12,148 of 2014-15 uset is also seen adjusted against thes demand. Copy of these two orders not seen received. That with this adjustment, the demand has become
2012-13	Assessment Completed	Appeal before CH (A) is perd, by Assessed detected the status of charitable organizations and loss assessed at Bs 21,67,54,317. Refund (channel Bs 3,81,17,396) usersed Rs 4,17,53,254. (Bs 3,55,14,687. plus interest Bs 62,18,572). Appeal denying the status pending before CH(A).
2013-14	Assessment Completed	Accounted completed vide order (pt. 140,0) of 24.00.2016, denying the status of characters argumenting from a received at Rs 57,21,87,212 and demental received for Rs 19,88,31,230. Appeal intelligence CH4A) is pending. Also request for received not on metable for set off of pressions year carry forward loss amounting to Rs,21,67,54,717, and depreciation difference between 11. & Accounts. Rs 13,20,32,970. and claims for credit. For TDS amounting to Rs,3,37,36,042 as against Rs,3,34,36,887 granted are pending. Agents this demand, the reland of 2014-13 and amounting to Rs,3,21,71,640 has been adjusted and the halance demand now pending is Rs, 14,06,62,087. Appeal before CH1(A) and reculfication regions pending.





2014-15	Assessment Completed	Assessment completed vide order us 143(3) if 24.32.2016 denying the status of charitable organization. Income accessed at Rs 15,67,91,642, and demand prived for Rs 13,02,67,240. In arriving at this demand, the degeatment has again demanded the 1185 teach synarced and adjusted against the demands to 2011-12 and 2011-14 which is a mistable. This demand is also including interest at 234(1) on the term of Rs 12,77,13,045. Request for centification of this mistake and for the claims to balance of depreciation amounting to Rs 8,93,23,504 (being difference in depreciation advantable and as per L1. Act and that allowed) and claim for credit for the halance around at 1108 are pending. Appeal filed before CIT(A) is also pending on all the above issues.
34H 5-16	Assessment Completed	Assessment, completed value order wis 145(7) dt.28.12/29(7) denying the status of charitable organization. Less assessed at Rs. 5.56,37,985. Appeal feed before CHIAA is also pending.
2016-17	Assessment Completed	Assessment completed vide the internation received under 141(1) date of Order 230(03)(0) with a reland of Rv 5,81 32,200, bow ever the refund is yet to be received.
2017-18	Assessment New Completed	N _{II}

Signatories to Schedules A to Y

As per our Report of even date attached

Thérrivananthapuram

September 45,2018

M.Siyasankar IAS

Chairman, Board of Governors

Secretary (Electronics & H. D)

Government of Kerala

Chief Executive Officer

Leeluюўчік

Thir Philip and Mathew

Chartered Accountants

(Farm Reg No. 002646S)

Jayanthi J.

Chief France Officer & Treasure

Leehnegark

Secretary-Registrar

Technopurk

KLG Mathew FCA

Partites (Mens No.018459)



HERALDING THE NEW WAVE OF THE DIGITAL ERA



Major Focus 2018-19

#Future - First Global Digital Summit was hosted by Kerala IT on 22nd & 23rd March 2018



CM unveiling the logo of Kerala-Towards A Digital Future Summit.



IT Secretary, Shri. M Sivasankar IAS talks at #Future ramp up event.

Major Focus 2018-19

Initial spin off discussion with Government of Kerala and Technopark was initiated at January 2018 towards setup of Nissan Digital Hub at Technocity.



Technocity Launch / First IT Building

Stone Laying Foundation Ceremony



